

Digital Exhibits with Minimal Infrastructure: Using Wax to Build Digital Projects

Nick Szydlowski Digital Scholarship Librarian Martin Luther King, Jr. Library San José State University Follow along: <u>https://tiny.sjsu.edu/wax-presentation</u>

SJSU | KING LIBRARY

Wax for Digital Exhibits: A Pilot

- Why Digital Exhibits and Digital Projects?
- Wax and Minimal Computing: A Genuinely Brief Introduction
- Two Pilot Projects
 - Betita Martínez: A Memorial Exhibit
 - https://sjsu-library.github.io/betita/
 - The Unionist Unified: Connecticut's First Immediate Abolitionist Newspaper
 - https://sjsu-library.github.io/unionist/
- Informal Assessment and Next Steps

Why Digital Exhibits and Digital Projects?

SJSU has an institutional repository **AND** a digital collection management system - **why** do we need different tools for digital exhibits and digital projects?

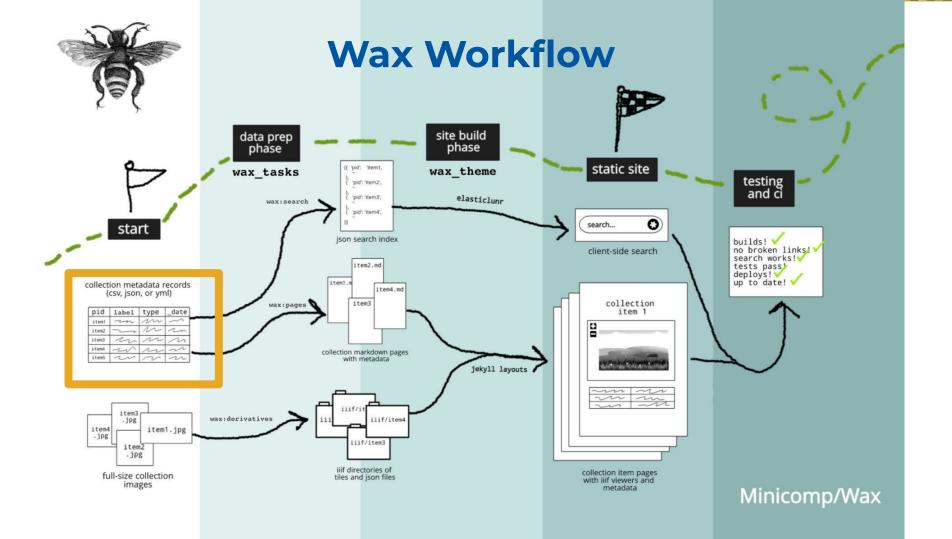
• Flexibility

- Design and user experience
- Information architecture
- Metadata implementation
- One-off integration with external tools
- Work with collections from outside SJSU
- Work with objects that "don't fit"
 - Transcriptions
 - Excerpts

Piloting Wax

- Compared to other available platforms, Wax is unique in adopting **minimal computing** principles
- Wax starts with the static site generator Jekyll and adds features specific to digital exhibits and digital humanities projects
- Wax sites can be built on a laptop or desktop and hosted for free on GitHub Pages, or on other available server space





Key Workflow Elements

- Subject matter experts can create metadata in spreadsheets
- Interpretive materials can be edited in Markdown (like a Wikipedia page) and can include collection items





<u>Betita</u> <u>Martínez:</u> <u>A Memorial</u> <u>Exhibit</u>

With Kathryn Blackmer Reyes, Faculty Director of Academic & Community Engagement & AAACNA Center, SJSU King Library



Memorials



collection of tributes, obituaries, and memorials

Bibliography



elections from Betita Martínez's prolific writings

Memorials Page

- <u>https://sjsu-library.github.io/betita/explore/memorials/</u>
- Simple script using Masonry JavaScript library to display obituaries and memorials in a more organic way
 - <u>https://github.com/sjsu-library/betita/blob/main/_includes/memor</u> <u>ials.html</u>



THE UNIONIST UNIFIED


CONNECTICUT'S FIRST IMMEDIATE ABOLITIONIST NEWSPAPER



The Unionist Unified: Connecticut's First Immediate Abolitionist Newspaper

With:

- Jennifer Rycenga, Professor, Humanities Department
- Sharesly Rodriquez, User Experience Librarian, SJSU King Library



Connecticut's First Immediate Abolitionist Newspaper

The Unionist was established in 1833 in Brooklyn, Connecticut to serve as a local voice in support of Abolition,





THE UNIONIST UNIFIED

CONNECTICUT'S FIRST IMMEDIATE ABOLITIONIST NEWSPAPER



ESSAYS * EXPLORE *

Above: Double Portrait of Mary Joseph Marshall Lyons and Albro Lyons, Jr

The Trial of Frederick Olney

Home>Essays>Race>The Trial of Frederick Olney

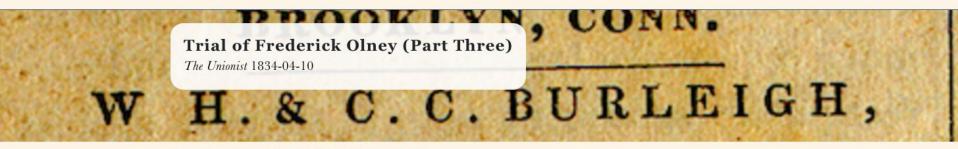
Race - Essays in this Section		
The Trial of Frederick Olney	African-American Presence and Absence	Missteps in The Unionist
< See Previous Essay		See Next Essay >







CONNECTICUT'S FIRST IMMEDIATE ABOLITIONIST NEWSPAPER



Home>Items>Issue 36>Trial of Frederick Olney (Part Three)

«See Previous Item

UNIONIST CONTENT

See Next Item >

FEATURED ITEM

ESSAYS * EXPLORE *

Transcription

[Concluded from our 34th number.]

[Reported for the Unionist.]

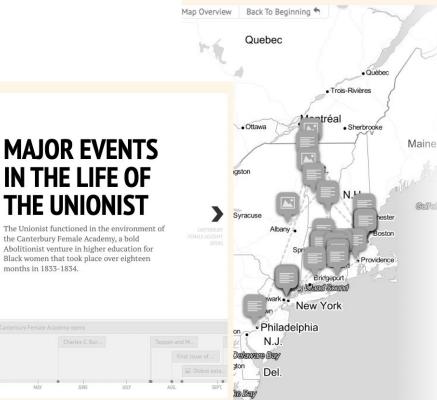
TRIAL OF FREDERIC OLNEY. (

Map and Timeline

THE UNIONIST UNIFIED

CONNECTICUT'S FIRST IMMEDIATE ABOLITIONIST NEWSPAPER

Map The Unionist's Influence






Masthead and Slogan of The Unionist, December 19, 1833 Published in Brooklyn Connecticut

NEWSPAPERS WHICH INCLUDED UNIONIST CONTENT

The Unionist was a short-run newspaper, established by Samuel J. May and Arthur Tappan in 1833 and edited by Charles C. Burleigh and



Public Domain; This file was contributed to Wikimedia Commons by Boston Public Library as part of a cooperation project. Charles Burleigh, editor of The Unionist, ca. 1845



months in 1833-1834.

Informal Assessment of Wax

- Flexible and fun to work with
- Provides a helpful workflow that enables the separation of technical and subject expert work
- Can be challenging to teach and workshop due to system requirements



Next steps

- Continuing to work with Wax while piloting Omeka S as a campus service for digital projects
- Creation of a Wax site template with local customizations
 - <u>https://github.com/sjsu-library/sjsu-wax-template</u>
- Moving forward with support for digital projects and exhibits



Resources

- Wax: <u>https://minicomp.github.io/wax/</u>
- Knight Lab Tools (map and timeline): <u>https://knightlab.northwestern.edu/projects/</u>
- Introduction: The Questions of Minimal Computing by Roopika Risam and Alex Gil: <u>http://www.digitalhumanities.org/dhq/vol/16/2/000646/</u> 000646.html
- Minimal Computing: a working group of GO::DH: <u>https://go-dh.github.io/mincomp/</u>
- SJSU Library on GitHub: <u>https://github.com/sjsu-library</u>

